

Annual Performance Report 2023

Idaho Virtual Academy

Insight School of Idaho-Alternative Program

Mission Statement: Building a community of engaged learners.

School Information	Annual Report FY2022-2023	Current: FY 2023-2024
Board Chair/President	Jeffrey Thompson	Jeffrey Thompson
Treasurer	Irene Shaver	Irene Shaver
Vice Chair	Melissa Krein	Melissa Krein
Executive Director	Kelly Edginton	Kelly Edginton
Principal	Amber Hatrock/Keri Brown	Amber Hatrock/Keri Brown
Business Manager	Felicia Boyle	Sarah Olivas
School Location/Phone	1965 S. Eagle Rd., Ste.190, Meridian, ID 83642	208-322-3559

Table of Contents

Introduction			
School Overview			
Annual Snapshot			
Academic Outcomes			
Math Proficiency & Math Growth			
ELA Proficiency & ELA Growth			
Literacy Proficiency			
College & Career Readiness (4Yr ACGR)			
Historical Performance			
Academic Outcomes: Virtual Alternative Program			
Math & ELA Proficiency			
Math & ELA Content Mastery			
9-12 Progress Towards Graduation			
College & Career Readiness (5Yr ACGR)			
College & Career Readiness (Addt'l Graduates)			
Historical Performance			
Operational Outcomes: Board Stewardship			
Governance Structure			
Governance Oversight			
Governance Compliance			
Operational Outcomes: Management			
Student Services			
Data Security and Information Technology			
Facility & Services			
Operational Compliance			
Historical Performance			
Financial Outcomes			
Near Term Measures			
Sustainability Measures			
Historical Performance			
Contact Us			

Introduction

COMPLIANCE/AUTHORITY:

Charter schools in Idaho operate on 5-year terms as defined in a Performance Certificate executed between the school's board and its authorizer. In addition, <u>I.C. §33-5209A</u> and <u>I.C. §33-5209C</u> require that every certificate include a framework describing the expectations the school must meet in order to earn a next operational term. It also requires that charter school authorizer's complete performance reports for the schools they oversee each year. The annual performance report serves the following purposes:

- 1. To provide transparent information about charter school quality to the public;
- 2. To ensure charter school boards have access to clear expectations and;
- 3. To inform mid-term authorizing decisions.

RENEWAL (I.C. §33-5209B)

At the end of each 5-year operating term, each school's performance certificate is considered for renewal. As this school's operating contract expires on <u>June 30th, 2028</u>, this report directly impacts the school's renewal recommendation. The authorizer is required to consider the following when making renewal decisions: all annual performance reports issued during the current performance certificate term, the school's current financial status, and any application materials submitted by the school. Renewal decisions must be made prior to <u>March 15th, 2028</u>. Please see the <u>Renewal Guidance</u> document for more information on the renewal process.

• PERFORMANCE REPORT APPLICATION:

 Each measure included in the IPCSC's framework has a meets standard benchmark. If this school meets standard on all measures of the framework as reflected in the most recent years Annual Performance Report the school is guaranteed an unconditional renewal. If the school does not meet standard on one or more measures of the school's operating contract, it may be conditionally renewed or non-renewed.

**Outcomes on this report inform high-stakes decisions, schools are encouraged to use this information to support their strategic planning efforts each year. **

IPCSC RESOURCES

IPCSC Performance Framework

IPCSC Renewal Guidance

IPCSC Schools

SCHOOL RESOURCES

IDVA Performance Certificate

IDVA Annual Report Page

Current Certificate Term: 2023-2028

School Overview

Model:	Virtual & Virtual Alternative	
Enrollment Capacity:	Unlimited	
Grades Served:	K-12	

Key Design Elements:

• Innovative and Effective Educational Program: Idaho Virtual Academy seeks to develop those qualities of mind and character that will help students become active, thoughtful, and responsible citizens. Furthermore, it aims to help students meet high expectations by offering an individualized, rigorous, self-paced, and mastery-based instructional program that incorporates significant parental involvement.

• Rigorous Curriculum: Idaho Virtual Academy utilizes the award winning K12 curriculum.

• Effective Teachers: Idaho Virtual Academy is committed to employing highly qualified, innovative and committed teachers. Professional growth is supported through meaningful professional development focused on continuous improvement.

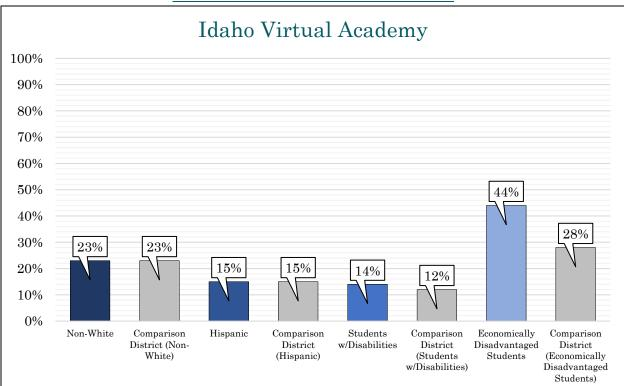
• Parental Involvement: When parents become active and informed partners in their child's education, test scores rise, drop-out rates fall, and the active pursuit of learning becomes a compelling focus for each family.

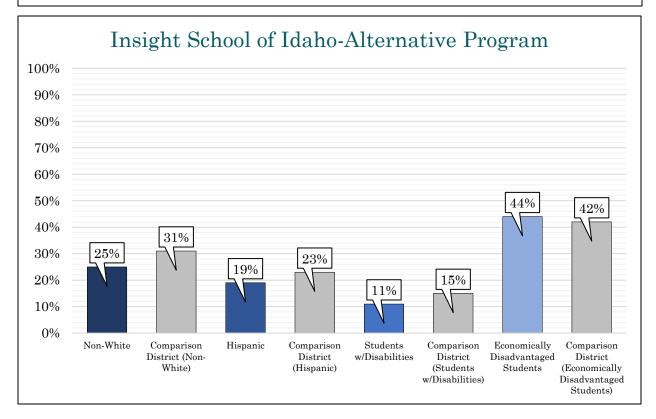
• Partnership: Teachers, parents and students uniquely connected in a 21st Century Learning Community designed to support and enhance individual student learning.

• 21st Century Skills: Students will gain the skills, knowledge and expertise to succeed in work and life in the 21st century.

• Performance based accountability: IDVA uses technology to alter the typical school day and school year. Mastering curriculum early allows students to move ahead and those who need extra time or remediation are able to work at an individualized pace.

• Student mastery of State achievement standards is measured through formative and interim assessment throughout the school year and, additionally, at the end of each school year through the state assessment system.





2023 DEMOGRAPHIC SUMMARY:

IPCSC Annual Report 2023 Idaho Virtual Academy/Insight School of Idaho

2022-2023 Annual Snapshot

Schools are encouraged to use this information for strategic planning and to ensure that any identified weaknesses are addressed in advance of renewal consideration.

RATING	DOES NOT MEET	APPROACHES	MEETS	EXCEEDS	NOT RATED DUE TO
LEGEND	STANDARD	STANDARD	STANDARD	STANDARD	PANDEMIC

ACADEMIC OUTCOMES:				
Math Proficiency	N_Size	Rating Not Available		
Math Growth	33%	Approaches Standard		
ELA Proficiency	50%	Meets Standard		
ELA Growth	56%	Meets Standard		
Literacy Proficiency	Fall IRI: 52% Spring IRI: 65%	Meets Standard		
College & Career Readiness 4Yr ACGR		Rating Not Available		

ALTERNATIVE PROGRAM ACADEMIC OUTCOMES:				
Math Proficiency	N_Size	Rating Not Available		
ELA Proficiency	49%	Exceeds Standard		
MATH Content Mastery	80%	Meets Standard		
ELA Content Mastery	68%	Approaches Standard		
9-11 Progress Towards Graduation	43%	Meets Standard		
College & Career Readiness 5Yr ACGR		Rating Not Available		
College & Career Readiness Additional Graduates	32%	Meets Standard		

2022-2023 ANNUAL SNAPSHOT-OPERATIONS

Schools are encouraged to use this information for strategic planning and to ensure that any identified weaknesses are addressed in advance of renewal consideration.

DATING	DOEC NOT MEET	APPROACHES	MEEDO	EVCEEDC	NOT DATED DUE TO
RATING	DOES NOT MEET	APPROACHES	MEETS	EXCEEDS	NOT RATED DUE TO
LEGEND	STANDARD	STANDARD	STANDARD	STANDARD	PANDEMIC

OPERATIONAL OUTCOMES: BOARD STEWARDSHIP			
Governance Structure Exceeds Standard			
Governance Oversight	Exceeds Standard		
Governance Compliance Exceeds Standard			

OPERATIONAL OUTCOMES: MANAGEMENT		
Student Services Exceeds Standard		
Data Security/Transparency	Exceeds Standard	
Facility & Services	Exceeds Standard	
Operational Compliance Exceeds Standard		

Comments: In 2023, IDVA was renewed for operations with a 5-year operating contract. The school transitioned to the current framework in 2023. Historical performance pages in this report reflect outcomes from the last year of the school's previous performance certificate term prior to renewal. These outcomes complete the schools previous five (5) year term.

2022-2023 ANNUAL SNAPSHOT-FINANCIAL

Schools are encouraged to use this information for strategic planning and to ensure that any identified weaknesses are addressed in advance of renewal consideration.

RATING LEGEND	DOES NOT MEET STANDARD	APPROACHES STANDARD	MEETS STANDARD	EXCEEDS STANDARD	NOT RATED DUE TO PANDEMIC
FINANCIAL OUTCOMES: NEAR TERM MEASURES					
Default		None Exceeds Standard		dard	

Academic Outcomes

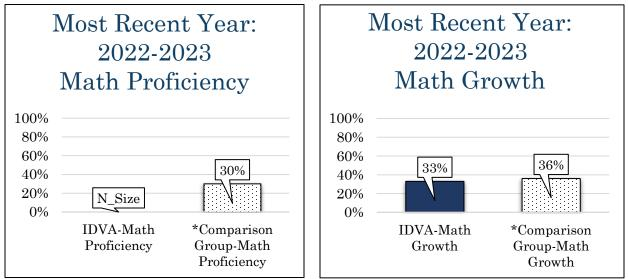
MATH PROFICIENCY & MATH GROWTH

Why This Matters:

The IPCSC must determine whether the academic performance at the school represents a favorable return on the investment of public dollars. For context, the IPCSC considers the school's performance in relation to other educational choices available to families. A school that performs as well or better than the average of its comparison group on the statewide mathematics assessment (ISAT) meets the IPCSC standard on both the math proficiency and math growth measures.

If this standard is not yet met, the school should focus its strategic planning on improving mathematics achievement outcomes to ensure the school will earn a next operational term. If the standard is met, strategic planning may focus on whatever data points will best establish and sustain an exemplary school of the specific model for which the school is chartered.

Comparison Group: All Virtual Schools in Idaho



*Please see the <u>Performance Framework Rubrics</u> for details regarding how each measure is rated.

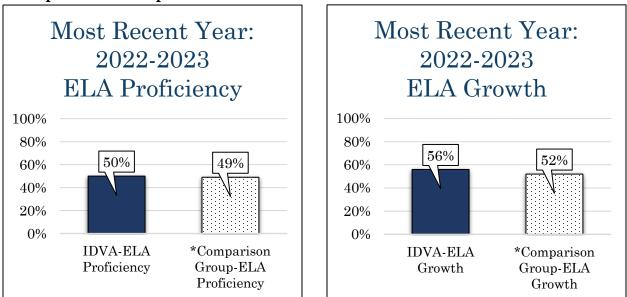
MEASURE	PROFICIENCY RATING	APPLICABLE RUBRIC DESCRIPTION
MATH PROFICIENCY	N_Size	Rating not available due to N_Size
MEASURE	GROWTH RATING	APPLICABLE RUBRIC DESCRIPTION
MATH GROWTH	Approaches Standard	The % of students in grades 3-8 who did not achieve proficiency on the current year's assessment but who did make adequate growth

Academic Outcomes ELA PROFICIENCY & ELA GROWTH

Why This Matters:

The IPCSC must determine whether the academic performance at the school represents a favorable return on the investment of public dollars. For context, the IPCSC considers the school's performance in relation to other educational choices available to families. A school that performs as well or better than the average of its comparison group on the statewide ELA assessment (ISAT) meets the IPCSC standard on both the ELA proficiency and ELA growth measures.

If this standard is not yet met, the school should focus its strategic planning on improving these outcomes to ensure the school will earn a next operational term. If the standard is met, strategic planning may focus on whatever data points will best establish and sustain an exemplary school of the specific model for which the school is chartered.



Comparison Group: All Virtual Schools in Idaho

MEASURE	GROWTH RATING	APPLICABLE RUBRIC DESCRIPTION
ELA GROWTH	Meets Standard	The % of students in grades 3-8 who did not achieve proficiency on the current year's assessment but who did make adequate growth toward proficiency falls between the mean and one standard deviation above the mean of the identified comparison group.

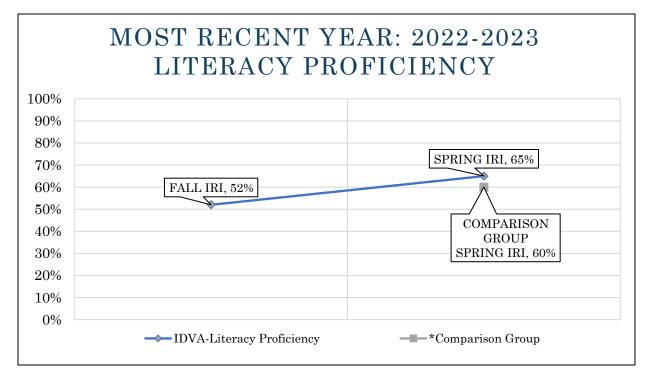
MEASURE	PROFICIENCY RATING	APPLICABLE RUBRIC DESCRIPTION		
ELA	Meets Standard	The school's proficiency rate is equal to the mean or falls between the mean and one standard deviation above the mean of the identified comparison group.		
PROFICIENCY	hieros standard			

Academic Outcomes

Why This Matters:

The IPCSC must determine whether the academic performance at the school represents a favorable return on the investment of public dollars. For context, the IPCSC considers the school's performance in relation to other educational choices available to families. A school that performs as well or better than the average of its comparison group on the spring statewide literacy assessment (IRI) meets the IPCSC standard. Alternatively, a school that did not perform as well or better than its comparison group on the spring assessment, but that did improve its outcome by at least 10% from fall to spring, also meets standard.

If this standard is not yet met, the school should focus its strategic planning on improving these outcomes to ensure the school will earn a next operational term. If the standard is met, strategic planning may focus on whatever data points will best establish and sustain an exemplary school of the specific model for which the school is chartered.



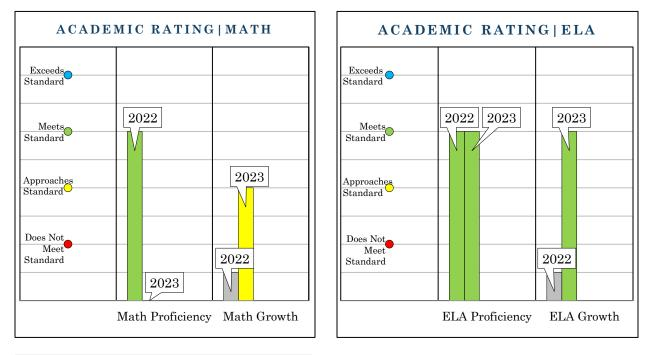
Comparison Group: All Virtual Schools in Idaho

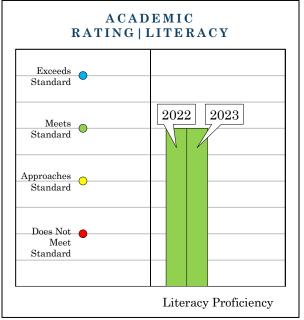
MEASURE	PROFICIENCY RATING	APPLICABLE RUBRIC DESCRIPTION
LITERACY PROFICIENCY	Meets Standard	The school's proficiency on the SPRING administration of the statewide literacy assessment is equal to the mean or within one standard deviation above the mean of the identified comparison group.

Historical Performance: Academics

The charts below provide an overview of a school's performance throughout their current (5) year certificate term. Schools are encouraged to consider how this data might be used to drive strategic planning as the school approaches its next renewal decision.

- *Growth data & ratings and College & Career Readiness data & ratings were unavailable for the FY20, FY21 & FY22 school year, and grayed out in the chart below.
- *Ratings for Alternative measures were unavailable for the 2021-2022 school year. Schools will receive ratings once the school has reached 3 years on the IPCSC revised framework.





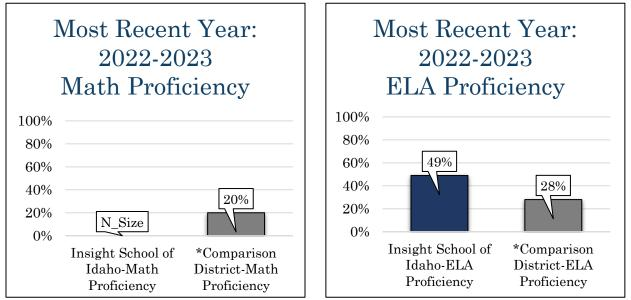
Academic Outcomes: Virtual Alternative Program ELA & MATH PROFICIENCY

Why This Matters:

The IPCSC must determine whether the academic performance at the school represents a favorable return on the investment of public dollars. For context, the IPCSC considers the school's performance in relation to other educational choices available to families. A school that performs as well or better than the average of its comparison group on the statewide ELA and Mathematics assessments (ISAT) meets the IPCSC standard on both the ELA and Math Proficiency measures.

If this standard is not yet met for one or both subjects, the school should focus its strategic planning on improving these outcomes to ensure the school will earn a next operational term. If the standard is met, strategic planning may focus on whatever data points will best establish and sustain an exemplary school of the specific model for which the school is chartered.

Comparison Group: All Alternative Schools in Idaho



MEASURE	PROFICIENCY RATING	APPLICABLE RUBRIC DESCRIPTION		
МАТН	NOIZE			
PROFICIENCY	N_SIZE	RATING NOT AVAILABLE DUE TO N_SIZE		

MEASURE	PROFICIENCY RATING	APPLICABLE RUBRIC DESCRIPTION
ELA PROFICIENCY	Exceeds Standard	The school's proficiency rate is greater than one standard deviation above the mean of the identified comparison group

Academic Outcomes: Virtual Alternative Program

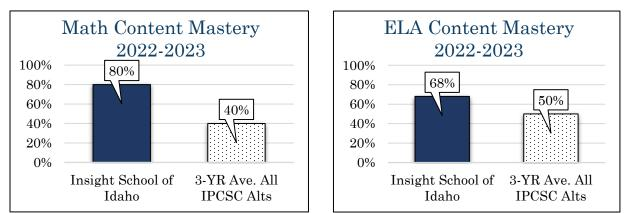
ELA & MATH CONTENT MASTERY

Why This Matters:

Students enrolled at alternative schools face additional barriers to academic success. Often, these students are behind in grade-level proficiency in both Math and ELA. This means that the traditional academic measures may not accurately reflect whether a school that exclusively serves at-risk students is successfully serving the needs of its student population.

The content mastery measure considers the percentage of students who were continuously enrolled at the school for the whole year who earned credit for the equivalent of one school year in Math and ELA, regardless of the grade-level of the course taken. This measure acknowledges that a student enrolled in 8th grade, may not perform well on the 8th grade ISAT assessment if his or her skills are at the 6th grade level; however, if that student mastered the content (earned full credit) in the next course in his/her own academic progression, that success should be noted for the student and the school.

This measure also considered whether students in grades 9-12 are gaining a sufficient level of learning in the crucial disciplines of Math and ELA, even though the ISAT no longer applies.



Comparison Group: All IPCSC Alternative Programs

MEASURE	PROFICIENCY RATING	APPLICABLE RUBRIC DESCRIPTION
Math Content Mastery	Meets Standard	The % of continuously enrolled students who have already completed all math graduation requirements for the equivalent of 1Yr. of instruction in the discipline is equal to or up to 10% greater than the school's % in the previous Yr.

EASURE	PROFICIENCY RATING	APPLICABLE RUBRIC DESCRIPTION
ELA Content Mastery	Approaches Standard	The % of continuously enrolled students who have either already completed all ELA graduation requirements for the equivalent of 1Yr of instruction in the discipline is below, but no more than 10% below, the school's % in the previous year.

IPCSC Annual Report 2023 Idaho Virtual Academy/Insight School of Idaho

Academic Outcomes: Virtual Alternative Program

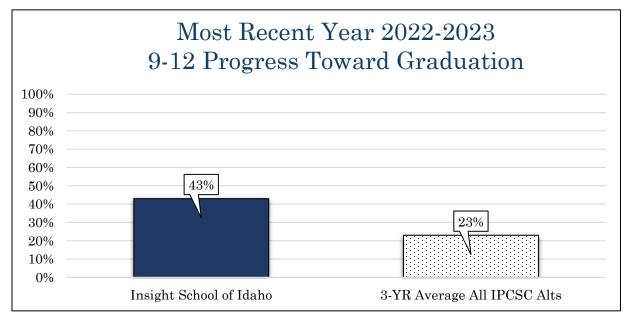
9-12 PROGRESS TOWARD GRADUATION

Why This Matters:

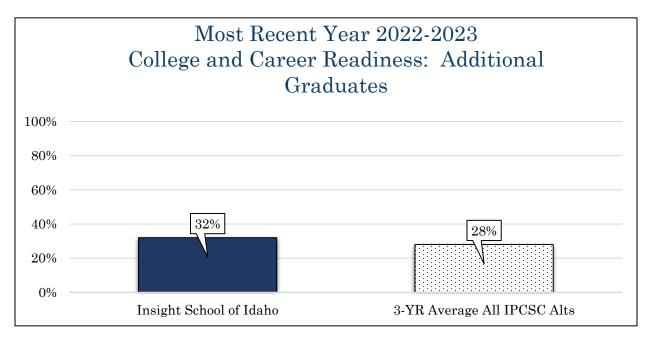
Students enrolled at alternative schools face additional barriers to academic success. Often, these students change schools frequently and fall behind in credits earned. As traditional academic measures only reflect the school's success with students who were continuously enrolled for the whole school year, alternative measures are necessary to evaluate whether a school is serving all students well.

For students who are at-risk of failing to graduate, it is crucial to ensure that they earn enough credit while enrolled at a school to not fall further behind, whether they are enrolled for the whole school year or only one grading term. The 9-12 progress toward graduation measure considers whether a student successfully completed at least as many credits as expected during the time, they attended the school.

Comparison Group: All IPCSC Alternative Programs



MEASURE	PROFICIENCY RATING	APPLICABLE RUBRIC DESCRIPTION
9-12 Progress Towards Graduation	Meets Standard	The % of students who either completed 3 credits for every 45 days enrolled (if enrolled for at least 45 days, but not continuously enrolled), or completed 11.5 credits is equal to or up to 10% greater than the school's % in the previous Yr.



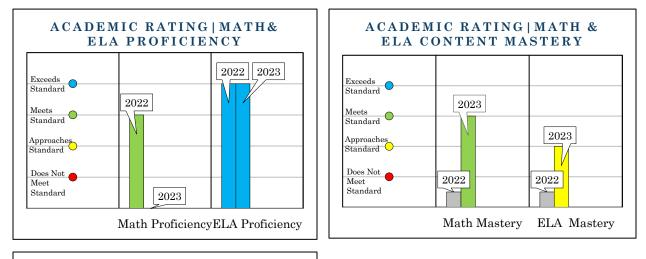
MEASURE	PROFICIENCY RATING	APPLICABLE RUBRIC DESCRIPTION
College & Career Readiness – Additional Graduates	Meets Standard	

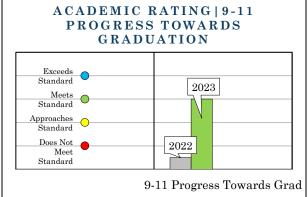
Historical Performance: Academics Alternative Program


The charts below provide an overview of a school's performance throughout their current (5) year certificate term. Schools are encouraged to consider how this data might be used to drive strategic planning as the school approaches its next renewal decision.

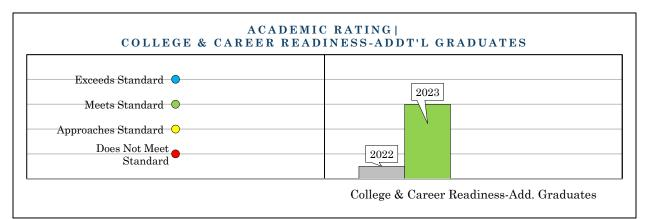
*Growth data & ratings and College & Career Readiness data & ratings were unavailable for the FY20, FY21 & FY22 school year, and grayed out in the chart below.

Ratings for Alternative measures were unavailable for the 2021-2022 school year and reflected with a grayed-out bar. Schools will receive ratings once the school has reached 3 years on the IPCSC revised framework.









Operational Outcomes BOARD STEWARDSHIP

Why This Matters:

At the highest level, the success of a charter school is driven by the ability of its governing board to govern effectively. The measures in this section help identify the strengths and challenges faced by the school's board. *Please see the <u>Performance Framework Rubrics</u> for details regarding how each measure is rated.

Standard Rating: Exceeds Standard			
Governance Structure Measure	Data/Evidence Source		
The board bylaws are compliant with ID law.	Most recently reviewed Bylaws 7/1/2023. *Please provide an updated to copy to IPCSC staff if any amendments have been made since the above review date.		
The school's articles of incorporation are current.	Most recently updated on 6/7/2023.		
The board does operate in compliance with its bylaws.	*No instances of non-compliance documented.		
Investigations were not conducted into ethical behavior or conflict of interest regarding any board director this year.	*No instances of non-compliance documented.		
The board did not experience Open Meeting Law violations that needed to be cured this year.	*Annual Desk Audit No instances of non-compliance documented.		
Comments/ Context:			

Standard Hating	g: Exceeds Standard		
Governance Oversight Measure	Data/Evidence Source		
The board did review academic data in a timely and thorough manner.	*Annual Desk Audit No instances of non-compliance documented.		
The board did review financial reports in a timely and thorough manner.	*Annual Desk Audit No instances of non-compliance documented.		
The board did maintain compliant policies.	*Annual Desk Audit No instances of non-compliance documented.		
The board did engage in strategic planning.	*Annual Desk Audit No instances of non-compliance documented.		
The board did conduct a compliant evaluation of their school leader or management organization.	*Annual Desk Audit No instances of non-compliance documented.		

Standard Rating: Exceeds Standard			
Governance Compliance Measure Data/Evidence Source			
The IPCSC did not issue courtesy letters to the school noting compliance concerns this year.	*No instances of non-compliance documented.		
Another investigative body was not notified of concerns at this school this year.	*No instances of non-compliance documented.		

IPCSC Annual Report 2023 Idaho Virtual Academy/Insight School of Idaho

Operational Outcomes MANAGEMENT

Why This Matters:

The systems and structures that support school operations are an important part of the school's overall success. The measures in this section help identify the strengths and challenges that impact the school's day-to-day operations.

RATING LEGEND	DOES NOT MEET STANDARD	APPROACHES STANDARD	MEETS STANDARD	EXCEEDS STANDARD	NOT RATED DUE TO PANDEMIC		
Student Servic	Standard Rating: Exceeds Standard Student Services Data/Evidence Source						
The school's En in good standin	iglish Language Lear g.	rners program is	*No instances of non-compliance documented.				
The school's Special Education program is in good standing.			*No instances	*No instances of non-compliance documented.			
The school's college and career readiness program is in good standing.			Continuous Improvement Plan 2022-2023				
	The school's Federal Programs is in good standing			*No instances of non-compliance documented.			
Comments/ Conte	ext:						

Standard Rating: Exceeds Standard		
Data Security and Information Transparency	Data/Evidence Source	
The school's website is compliant and updated appropriately.	*No instances of non-compliance documented.	
The school did not experience issues involving data security this year.	*No instances of non-compliance documented.	
The school did not experience compliance issues with public records requests.	*No instances of non-compliance documented.	
Comments/ Context:		

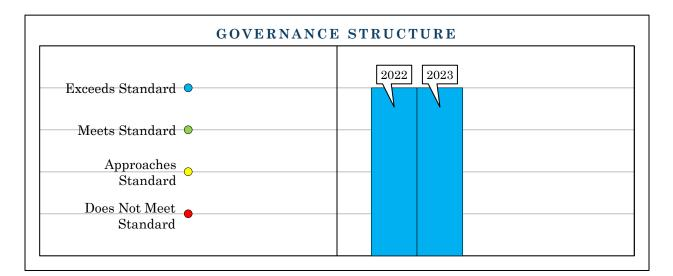
Standard Rating: Exceeds Standard		
Facility and Services	Data/Evidence Source	
The school's occupancy certificate is current.	*No instances of non-compliance documented.	
Safety inspections and evacuation drills are compliant.	Fire Inspection: 7/14/2023	
	Health Inspection: N/A	
	Building Inspection: 2/02/2023	
The school does not provide daily transportation for students.	*No instances of non-compliance documented.	
The school does not provide a National School Lunch Program.	*No instances of non-compliance documented.	
Comments/ Context:		

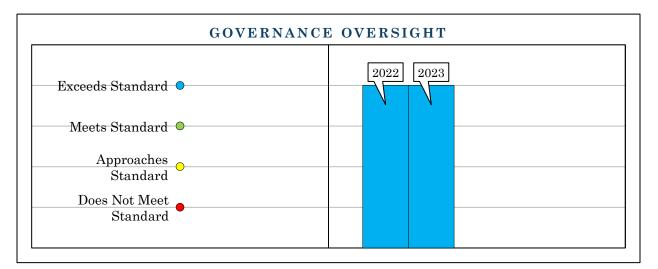
Standard Rating: Exceeds Standard		
Operational Compliance	Data/Evidence Source	
Required reports were submitted accurately and on time.	*No instances of non-compliance documented.	
The enrollment process is compliant.	*No instances of non-compliance documented.	
The teachers are not properly credentialed.	*See Comment	
Corrective action plans were not issued by the SDE this year.	*No instances of non-compliance documented.	

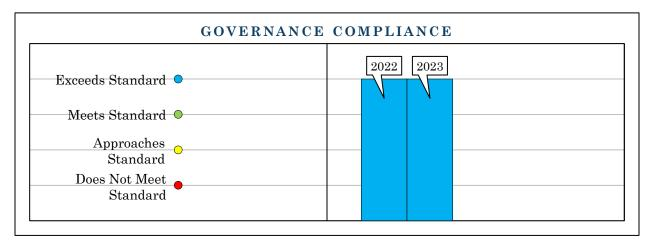
IPCSC Annual Report 2023 Idaho Virtual Academy/Insight School of Idaho

Historical Performance: Board Stewardship Measures

The charts below provide an overview of a school's performance throughout their current (5) year certificate term. Schools are encouraged to consider how this data might be used to drive strategic planning as the school approaches its next renewal decision.

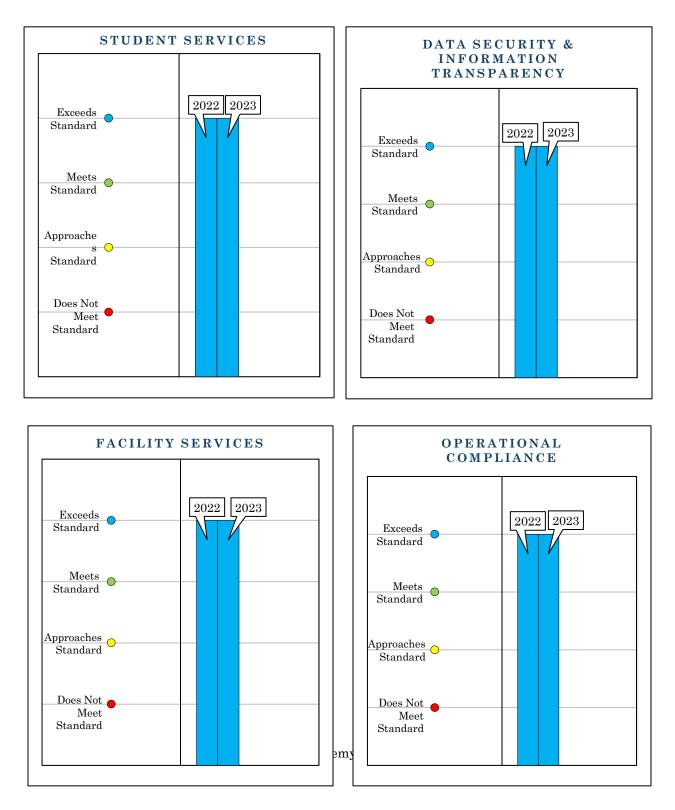






Historical Performance: Management Measures

The charts below provide an overview of a school's performance throughout their current (5) year certificate term. Schools are encouraged to consider how this data might be used to drive strategic planning as the school approaches its next renewal decision.



Financial Outcomes

<u>Default</u>

The school has met all financial obligations for at least 3 consecutive years.

Exceeds Standard

Why this Matters:

This measure identifies whether a school has defaulted on any of its financial obligations. Default can mean many things. Examples of default include: paying bills late, failing to make payroll, or inaccurately filing reports required for funding. Default can also include a failure to meet any additional requirements of long-term debt as established by the lender (such as meeting a specific enrollment target or maintaining a greater amount of cash on hand than the IPCSC requires).

Any act of default can result in disruption of services, loans being called due, or funding that is inaccurate or withheld.

The 2022-2023 Annual Report has been prepared by the Idaho Public Charter School Commission staff.

If you have any questions or comments, please contact the IPCSC.



IDAHO PUBLIC CHARTER SCHOOL COMMISSION

514 W. Jefferson, Suite 303 Boise, ID 83720 208-332-1561

pcsc@osbe.idaho.gov

IPCSC Annual Report 2023 Idaho Virtual Academy/Insight School of Idaho

Page 22 of 22